## FV GameDay User Guides - Online Match Records





# Entering Awards, Match Reports & Match Confirmation

### **Entering Awards, Match Reports & Match Confirmation**

#### **Getting Started**

This User Guide will explain how to enter Awards, Match Reports and confirm a Match. If you wish to learn how to access the post-game section of a fixture and how to submit results and player statistics please <u>click here</u> for the **Entering Results & Player Statistics** User Guide.

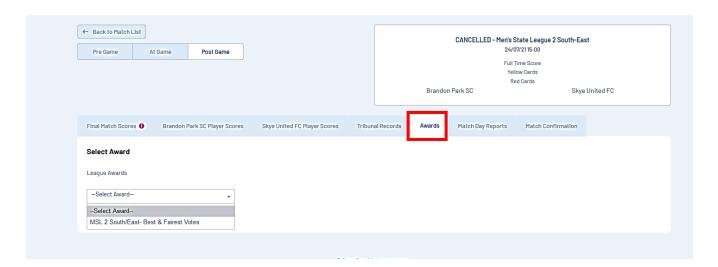
To start, make sure to login to your <u>GameDay Passport</u> and access the post-game section of the fixture you wish to submit Awards, Reports and Match Confirmation for.

#### Step 1 - Entering Awards

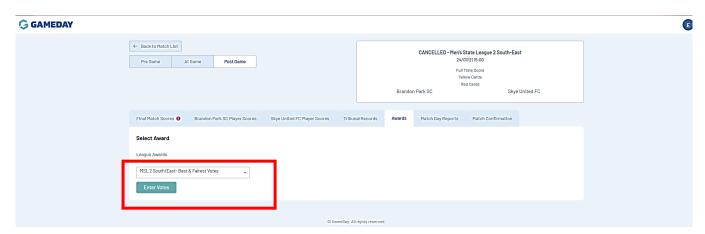
Please note that Best and Fairest votes are required for all Men's State League, VPLW and Women's State League senior fixtures only.

#### To submit Awards:

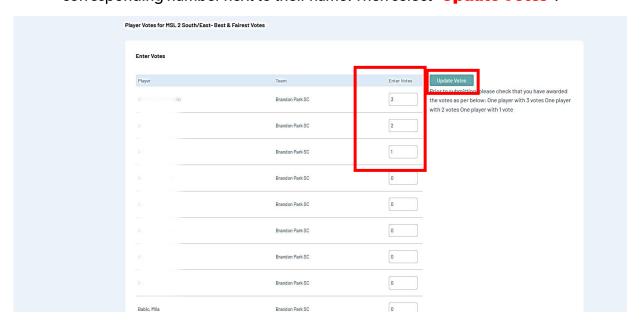
1. Click on the 'Awards' tab.



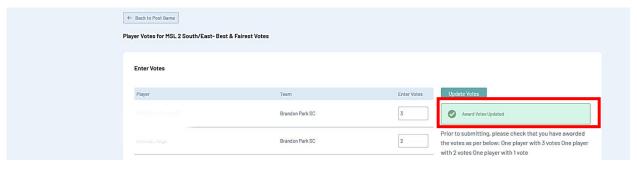
2. From the drop-down menu select the Award you wish to submit and then click **'Enter Votes'**.



3. Make sure you submit a 3,2,1 vote with 3 going to the player you believe was best and fairest, 2 to the player who was second and 1 to the player who was third. To enter a vote, find the player you wish to give the vote to and type the corresponding number next to their name. Then select **'Update Votes'**.

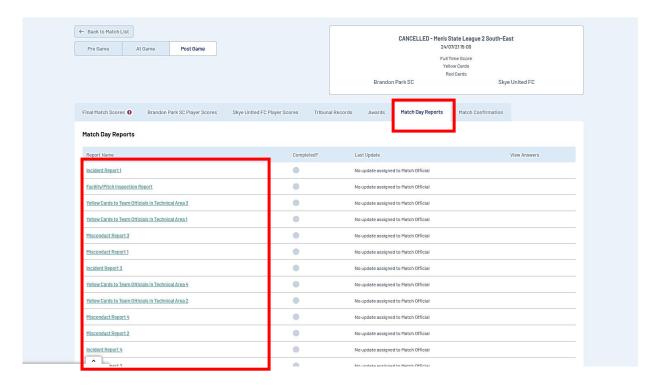


4. Ensure the green tick is visible as this indicates the votes have been successfully submitted.



#### Step 2 – Submitting Match Reports

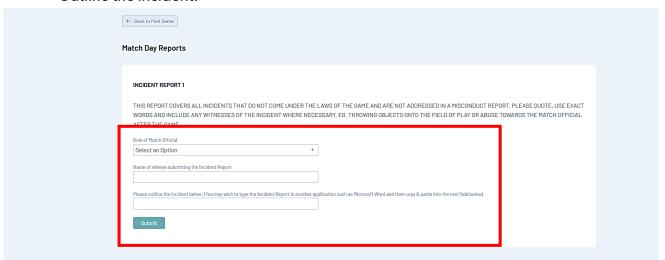
If you need to submit a match report, click on the 'Match Day Reports' tab. There are 4 different reports you can submit:



1. **Incident report** – This is to be used to outline any incidents that happened that do not come under the laws of the game. For example, if spectators were throwing objects on the field or if there was abuse toward a match official after the game.

#### To complete this report submit:

- Role of the Match Official (whether Referee, Assistant Referee, Fourth Official or Other)
- Submit your Name
- Outline the incident.

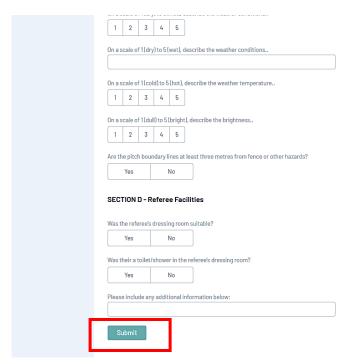


Upon completion select 'Submit'.

2. Facility/Pitch Inspection Report - This is to be used when reviewing a facility.

To complete this report submit all answers to:

- SECTION A Laws of the Game
- SECTION B FV Regulations
- SECTION C Playing Conditions
- SECTION D Referee Facilities

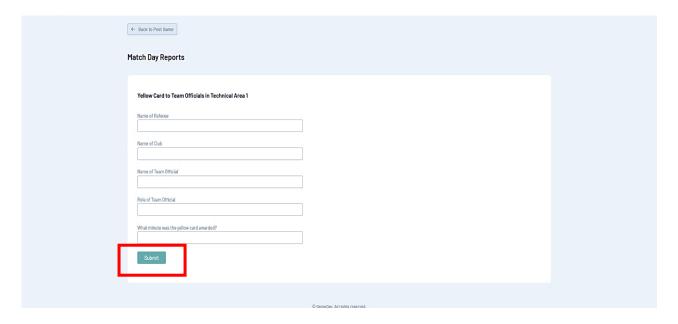


Upon completion select 'Submit'.

3. **Yellow Cards to Team Officials in Technical Area** – This report is to be used if a Yellow Card was awarded to any team officials within the technical area.

To complete this report submit:

- Name of Referee
- Name of Club
- Name of Team Official
- Role of Team Official
- What minute the Yellow Card was awarded

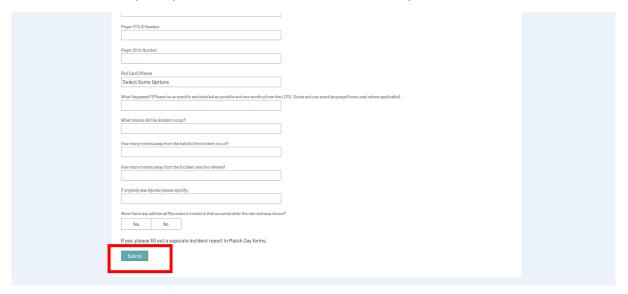


Upon completion select 'Submit'.

4. **Misconduct Report** – This must be submitted if a Red Card was awarded.

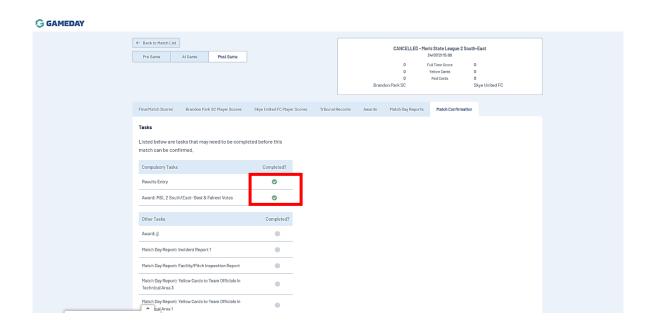
To complete this report submit:

Follow the prompts and select 'Submit' once completed.



#### Step 6 - Confirming a Match

After you have submitted the Results, Awards and Reports the final step is to go the 'Match Confirmation' tab where you can ensure that you have submitted everything necessary. A green tick will appear next to the tasks that you have completed.



Once you are confident you have completed all your tasks press the **'Confirm Now'** button. You have now successfully completed and confirmed the fixture.

